







V0 - Very Uniform Appearance

Pieces of the same shade value are very uniform and smooth in texture, they can be measured for small color differences and are in compliance with color uniformity requirements.



V1 - Uniform Appearance

Differences among pieces from the same production run are minimal.



V2 - Slight Variation

Clearly distinguishable differences in color and/or texture within similar colors.



V3 - Moderate Variation

While the colors and/or texture present on a single piece of tile will be indicative of the colors and/or texture to be expected on the other tiles, the amount of colors and/or texture on each piece may vary significantly. It is recommended that the range be viewed before selection.



V4 - Substantial Variation

Random color and/or texture differ from tile to tile, so that one tile may have totally different colors and/or texture from that on other tiles. Thus, the final installation will be unique. It is recommended that the range be viewed before selection.

Clay body | Overview on the clay we use



Dark Brown Stoneware

A mid fired fine-grained clay body that has a chocolate dark color. Great mechanical strength with little water absorption, sourced from Germans guarries. It is rich in Manganese oxide that reacts with specific glazes and creates particular effects.

Destination of use:

Vertical indoors surfaces and shower. Which collection used it?

Clinker, Diamantino, Petali used this clay body our standard proposal.



Stoneware "M"

A mid fired fine-grained clay body that has a grey/buff color, it's been formulated specifically for us from a local clay supplier. It mature in a strong, durable and vitreous ceramic in a mid fired range, enable to save energetic cost. It doesn't have a great workability so not all shape can be made with this body clay and not all the glazes can be used, but still represent a great less expensive option to the classic porcelain or stoneware porcelain body clay.

Destination of use:

Vertical indoors/outdoors surfaces, swimming pool, steam rooms shower and all kinds of severe conditions.

Which collection used it?

Plumage, Petali, Clinker, Diamantino, could used this clay body for specific destination of use like outdoor installation or other sever conditions of use.



PS

Porcelain

A high-firing fine-grained white clay body that mature to a durable, strong, vitreous ceramic. It is usually pure white because of its high kaolin content and lack of other ingredients like iron that can change the color and properties, sourced from French guarries.

Destination of use:

Vertical indoors/outdoors surfaces, swimming pool, stea rooms shower and all kind of severe conditions. Which collection used it?

Plumage and Flora use this clay body in our standard proposal.

Porcelain Stoneware

A high-firing atomised ceramic mix of raw materials. It is particularly suitable to produce glazed porcelain stoneware with similar features as for the clay body used in the tiles industry.

Destination of use:

Vertical indoors/outdoors surfaces, floor, swimming pool, steam rooms, shower and all kinds of severe conditions.

Which collection used it?

Micromosaico used this clay body in our standard proposal

Clay body | Overview on the clay we use



Refractory

A mid fired semi coarsed-grained clay body that has a grey color after firing. It has an elevetad amout of grog (crushed refractory rocks) insiede the clay, that reduce the thermal expansion coefficent and enable to obtain nice craquelè glaze effect, with depth and vitreous glaze. At the same time the grog added guarantee a high stability during drying and firing process, particularly needed with bigger pieces (i.e. Flora collection).

Destination of use: Vertical indoors surfaces and shower. **Which collection used it?** Flora used this clay body in our standard proposal.



Stoneware

A mid fired fine-grained clay body that has a buff color which affects the color of the glaze. (i.e. For the Flora collection tiles we used this clay for the white satin finish because it obtains a more natural and warm color). It has more mechanical strength than white clay, with less water absorption, it is sourced from local suppliers close to our factory.

Destination of use:

Vertical indoors surfaces and shower. *Which collections used it?* Flora used this clay body in our standard proposal.

White clay (earthenware)

A low firing fine-grained clay body that is typically white both in the raw state and after firing. It has a great workability combined with the white color that enabled it to play with colored glazed. This highly porous clay will remain highly absorbent. Locally we have different suppliers of this body clay available. It's been used for centuries in our town, Nove, and it is still used nowadays.

Destination of use:

Vertical indoors surfaces and shower. It's the best choice in terms of quality/cost. Which collections used it? Divergence Datalia Disconting Lightly New Town used this also be durin our standard property.

Plumage, Petali, Diamantino, Haiku, New Town used this clay body in our standard proposal.

WS

Τ

White Stoneware

A mid fired fine-grained clay body that has a white color, it has more mechanical strength than Stoneware with buff color and the same water absorption. Sourced as well from local suppliers.

Destination of use:

Vertical indoors surfaces and shower. Which collections used it? Barene used this clay body in our standard proposal.



DISCOVER THE DESIGNER: BOTTEGANOVE STUDIO

Botteganove studio is the internal research and design department run by Christian Pegoraro, founder of Botteganove and the original designer/entrepreneur. Having grown up surrounded by ceramics and driven by a strong personality, he took over the family business in 2015 with the aim of revitalising the noble tradition of ceramics through the production of innovative collections.

Botteganove Studio è il dipartimento interno di ricerca e design guidato da Christian Pegoraro, fondatore di Botteganove e orlginale figura di designer/imprenditore. Cresciuto tra le ceramiche, nel 2015 rileva l'azienda di famiglia con l'obiettivo di ridare nobiltà alla ceramica attraverso collezioni innovative e dalla forte personalità.



FLORA Design Chiara Andreatti

Chiara Andreatti's Flora depicts nature, which is primordial and primitive. The superficial imperfections that render each piece unique are highlighted by the coloured crystalline and the satin paints applied, as required by tradition, by hand to achieve a gouache effect. Flora is available in different formats. This allows for personalised solutions, privileging movement or design, standard or individual tonalities.

Flora di Chiara Andreatti racconta una natura primordiale e primitiva. Le imperfezioni superficiali, che rendono ogni piastra unica e diversa dalle altre, sono esaltate da cristalline colorate e smalti satinati, applicati a mano come da tradizione per ottenere un effetto acquerellato. Flora è disponibile in diversi formati, con cui si creano disegni personalizzati per ottenere più o meno movimento, più o meno decoro, con tonalità standard o studiate ad hoc.



• 12 COLORWAY

When the picture isn't available the sample is replaced by an illustration that resembles the finish.

FLORA



When the picture isn't available the sample is replaced by an illustration that resembles the finish.


FLORA



• 12 COLORWAY

When the picture isn't available the sample is replaced by an illustration that resembles the finish.

FLORA




FL22S_003

• 12 COLORWAY

When the picture isn't available the sample is replaced by an illustration that resembles the finish.


FLORA



V3


When the picture isn't available the sample is replaced by an illustration that resembles the finish.

FLORA




When the picture isn't available the sample is replaced by an illustration that resembles the finish.

FLORA




FLORA STANDARD COLOR COMPOSITION PROPOSED



BOTTEGANOVE

FLORA STANDARD COLOR COMPOSITION PROPOSED



DEEP BLUE GLOSS FLP_012



BLACK SATIN FL_005



ULTRAMARINE BLUE FL_002




GOLD GLOSS FL_006

TECHNICAL INFORMATION:

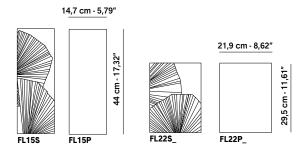
* For more details please consult our collection data sheet.

• Handcrafted made from natural raw materials wet pressed. It may therefore present differences in sizing and flatness.

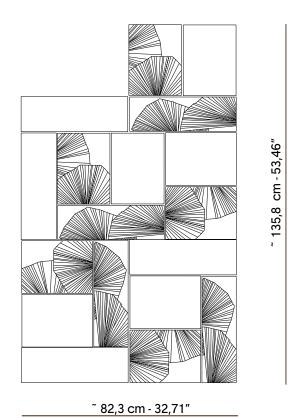


~ 89,3 cm - 35,15"

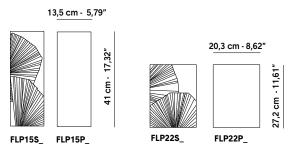
Example of 1 sqm tiles layout pattern with stoneware or refractory clay body



Overall dimensions with stoneware or refractory clay body



Example of 1 sqm tiles layout pattern with porcelain clay body



Overall dimensions with porcelain clay body

STANDARD CLAY BODY AVAILABLE FOR FLORA COLLECTION

Stoneware > product code FL_XXX

It is the main clay body used as a standard for this collection. For clay properties refer to table pages 4-5. When the code begin with a "*FL*" it means that either the pictures on this color chart and prices on the price list refer to a product made using this clay body. (except FL_002 / FL_003 / FL_004)



S

Refractory > product code FL_XXX

It is the clay body used on code **FL_002 / 003 / 004** For clay properties refer to table pages 4-5. This clay body it is used to obtain a nice craquelè effect with depth and vitreous glaze



Porcelain > product code FLP_XXX

It is a clay body with similar that mature to a durable, strong, vitreous ceramic. For clay properties refer to table page 4-5. It is more expensive than the other clay body due the precious raw materials used (i.e. caolin) and different production processes.

When the code begin with a "*FLP*" it means that either the pictures on this color chart and prices on the price list refer to a product made using this clay body.

COLOR VARIATIONS ON DIFFERENT CLAY BODY:

The same color on different clay bodies, could have from slight to substantial different appearance. It could also happen that some colors cannot be obtained on a specific clay body. For more information contact our technical office.



Precious finishing:

it is a finishing where metal or luster salt has been used to obtain a particular effect. Due to the nature of these components a special care may be required during installation and maintainance. For more information contact our technical office. **FLORA**






DISCOVER THE DESIGNER: CHIARA ANDREATTI

Chiara Andreatti is a designer, originally from Veneto, now living and working in Milan. After studying Industrial Design at IED and a Master at the Domus Academy, Chiara collaborated with important design studios, including those of Raffaella Mangiarotti and Renato Mantagner and, for over 10 years, with the Lissoni Associati Studio. She has designed for important Italian and international firms. In 2017 she was art director at Botteganove.

Chiara Andreatti è una designer di origini venete che vive e lavora a Milano. Dopo aver studiato design allo IED e aver frequentato un master alla Domus Academy, collabora con importanti studi di design come Raffaella Mangiarotti, Renato Montagnere, per più di dieci anni, Studio Lissoni Associati. Disegna per grandi aziende italiane e internazionali. Nel 2017 è stata Art Director di Botteganove.





BOTTEGANOVE

Info@botteganove.it • www.botteganove.it • Via molini, 88 36055 nove (vi) italy • T. +39 (0) 424 590 110