
BOTTEGANOVE







## V0 - Very Uniform Appearance

Pieces of the same shade value are very uniform and smooth in texture, they can be measured for small color differences and are in compliance with color uniformity requirements.



## V1 - Uniform Appearance

Differences among pieces from the same production run are minimal.



## V2 - Slight Variation

Clearly distinguishable differences in color and/or texture within similar colors.



## V3 - Moderate Variation

While the colors and/or texture present on a single piece of tile will be indicative of the colors and/or texture to be expected on the other tiles, the amount of colors and/or texture on each piece may vary significantly. It is recommended that the range be viewed before selection.



## V4 - Substantial Variation

Random color and/or texture differ from tile to tile, so that one tile may have totally different colors and/or texture from that on other tiles. Thus, the final installation will be unique. It is recommended that the range be viewed before selection.

## Clay body | Overview on the clay we use



## **Dark Brown Stoneware**

A mid fired fine-grained clay body that has a chocolate dark color. Great mechanical strength with little water absorption, sourced from Germans guarries. It is rich in Manganese oxide that reacts with specific glazes and creates particular effects.

#### Destination of use:

Vertical indoors surfaces and shower. Which collection used it?

Clinker, Diamantino, Petali used this clay body our standard proposal.



## Stoneware "M"

A mid fired fine-grained clay body that has a grey/buff color, it's been formulated specifically for us from a local clay supplier. It mature in a strong, durable and vitreous ceramic in a mid fired range, enable to save energetic cost. It doesn't have a great workability so not all shape can be made with this body clay and not all the glazes can be used, but still represent a great less expensive option to the classic porcelain or stoneware porcelain body clay.

#### Destination of use:

Vertical indoors/outdoors surfaces, swimming pool, steam rooms shower and all kinds of severe conditions.

#### Which collection used it?

Plumage, Petali, Clinker, Diamantino, could used this clay body for specific destination of use like outdoor installation or other sever conditions of use.



PS

## Porcelain

A high-firing fine-grained white clay body that mature to a durable, strong, vitreous ceramic. It is usually pure white because of its high kaolin content and lack of other ingredients like iron that can change the color and properties, sourced from French guarries.

#### Destination of use:

Vertical indoors/outdoors surfaces, swimming pool, stea rooms shower and all kind of severe conditions. Which collection used it?

Plumage and Flora use this clay body in our standard proposal.

## **Porcelain Stoneware**

A high-firing atomised ceramic mix of raw materials. It is particularly suitable to produce glazed porcelain stoneware with similar features as for the clay body used in the tiles industry.

#### Destination of use:

Vertical indoors/outdoors surfaces, floor, swimming pool, steam rooms, shower and all kinds of severe conditions.

#### Which collection used it?

Micromosaico used this clay body in our standard proposal

## Clay body | Overview on the clay we use



## Refractory

A mid fired semi coarsed-grained clay body that has a grey color after firing. It has an elevetad amout of grog (crushed refractory rocks) insiede the clay, that reduce the thermal expansion coefficent and enable to obtain nice craquelè glaze effect, with depth and vitreous glaze. At the same time the grog added guarantee a high stability during drying and firing process, particularly needed with bigger pieces (i.e. Flora collection).

**Destination of use:** Vertical indoors surfaces and shower. **Which collection used it?** Flora used this clay body in our standard proposal.



## Stoneware

A mid fired fine-grained clay body that has a buff color which affects the color of the glaze. (i.e. For the Flora collection tiles we used this clay for the white satin finish because it obtains a more natural and warm color). It has more mechanical strength than white clay, with less water absorption, it is sourced from local suppliers close to our factory.

#### Destination of use:

Vertical indoors surfaces and shower. *Which collections used it?* Flora used this clay body in our standard proposal.

### White clay (earthenware)

A low firing fine-grained clay body that is typically white both in the raw state and after firing. It has a great workability combined with the white color that enabled it to play with colored glazed. This highly porous clay will remain highly absorbent. Locally we have different suppliers of this body clay available. It's been used for centuries in our town, Nove, and it is still used nowadays.

#### Destination of use:

Vertical indoors surfaces and shower. It's the best choice in terms of quality/cost. Which collections used it? Divergence Datalia Disconting Lightly New Town used this also be durin our standard property.

Plumage, Petali, Diamantino, Haiku, New Town used this clay body in our standard proposal.

## WS

Τ

## White Stoneware

A mid fired fine-grained clay body that has a white color, it has more mechanical strength than Stoneware with buff color and the same water absorption. Sourced as well from local suppliers.

#### Destination of use:

Vertical indoors surfaces and shower. Which collections used it? Barene used this clay body in our standard proposal. **1. PLUMAGE** Design Cristina Celestino

Plumage is a poetic and evocative collection, inspired by birds. The collection comes in two types of three-dimensional tiles, either in hand-decorated ceramics or paste-dyed porcelain, starting from a wide variety of plumage. The possible combinations for wall decorations vibrating light and populated by surprising forms and textures are endless.

Plumage è una collezione poetica ed evocativa ispirata al piumaggio degli uccelli.

La collezione si declina in due tipologie di tessere tridimensionali realizzate in ceramica decorata a mano o in porcellana tinta in pasta, a partire da altrettante forme di piume. Infinite le combinazioni possibili, che generano pareti affascinanti, vibranti di luce e popolate di forme e textures inaspettate.



When the picture isn't available the sample is replaced by an illustration that resembles the finish.

1. PLUMAGE





 $\forall \mathbf{A}$ V2



″ 🔛 V2 



SAND SATIN TPL1\_S019 V2



V1



TPL1\_S001 V1



SABBIA GLOSS PPL1\_S007 V1



PPL1\_S006 V2



ALMOND SATIN TPL1\_S002 V1



SABBIA SATIN PPL1\_S008 V1



WHITE SATIN TPL1\_S027 V1



CREAM GLOSS TPL1\_S008 V2



ALMOND TPL1\_L001 ♥ 🖉 🛄



STONE GLOSS TPL1\_S021

When the picture isn't available the sample is replaced by an illustration that resembles the finish.

**CIPRIA GLOSS** 

PPL1\_S003

V1

**SHADED CIPRIA LIGHT 2** 

TPL1\_S020A

V2

PEONY TPL1\_L012

 $\mathbb{V}$ 

/ V2 1. PLUMAGE





CIPRIA GLOSS TPL1\_S006



**CIPRIA** TPL1\_L004



COPPER GLOSS TPL1\_M010A CIPRIA SATIN

CIPRIA SATIN TPL1\_S007



SHADED CIPRIA TPL1\_S020



COPPER GLOSS 1 TPL1\_M010







When the picture isn't available the sample is replaced by an illustration that resembles the finish.

1. PLUMAGE









BRONZE GLOSS TPL1\_M001

V1



CHAMPAGNE TPL1\_M009







BRASS GLOSS TPL1\_M011



NUT SATIN TPL1\_S014



 $\begin{array}{c} \textbf{GOLD CRAQUELE'} \\ \textbf{TPL1_M012} \\ \textcircled{}{} & \swarrow & \swarrow \\ \textbf{v2} \end{array}$ 



CARAMEL TPL1\_L003

♥ 🖌 🖬 V3



DECOR CIPRIA/BROWN TPL1\_D006  $\bigcirc \mathscr{M} \bigoplus_{V3}$ 



 $\begin{array}{c} \textbf{GOLD GLOSS} \\ \textbf{TPL1}\_M005 \\ \textcircled{}{} & \swarrow & \coprod \\ \textbf{V1} \end{array}$ 



MUSTARD GLOSS TPL1\_S013



82 COLORWAY

When the picture isn't available the sample is replaced by an illustration that resembles the finish.

1. PLUMAGE





OLIVE IRIDESCENT TPL1\_L011

V2



DENIM DARK TPL1\_S008A



TPL1\_S028



OLIVE GLOSS TPL1\_S016



TEAL GLOSS BLUE TPL1\_S023A



 $\begin{array}{c} \textbf{ARCTIC IRIDESCENT} \\ \text{TPL1\_L002} \\ \textcircled{}{} & \swarrow & \coprod \\ \text{V2} \\ \end{array}$ 



FOREST GLOSS TPL1\_S010



MALACHITE DARK GREEN TPL1\_L008

♥ 🖌 🛄



IRIDESCENT BEETLE TPL1\_L007 /  $\swarrow$ v3



TIFFANY GLOSS TPL1\_S024



DECOR LIGHT BLUE/GREEN TPL1\_D002

When the picture isn't available the sample is replaced by an illustration that resembles the finish.

1. PLUMAGE





∬ **∏** ∀3

DECO 5 TPL1\_D005

V2

PETROLEUM TPL1\_L013

 $\bigotimes$ 

V3

METAL WITH GOLDEN SHADE TPL1\_L018

V3

ULTRAMARINE GLOSS

OCTANIUM IRIDESCENT TPL1\_L010

 $\bigcirc$ 

V2





TPL1\_L015 V2 Å

82 COLORWAY

When the picture isn't available the sample is replaced by an illustration that resembles the finish.

1. PLUMAGE



V1



BLACK GLOSS PPL1\_S002



BLACK GLOSS TPL1\_S003



BLACK SATIN TPL1\_S004




## PLUMAGE STANDARD COLOR COMPOSITION PROPOSED



COMPOSITION 1 TPL1\_C001

TPL1\_L004 (18%) + TPL1\_L003 (18%) + TPL1\_L012 (14%) + TPL1\_L008 (14%) + TPL1\_S011 (14%) + TPL1\_S007 (11%) + TPL1\_S014 (7%) + TPL1\_M005 (5%)




COMPOSITION 2 TPL1\_C002

COMPOSITION 3 TPL1\_C003


TPL1\_S009 (32%) + TPL1\_S010 (32%) + TPL1\_S016 (32%) + TPL1\_M005 (4%)

TPL1\_D001 (19%) + TPL1\_S023A (19%) + TPL1\_S008A (18%) + TPL1\_L002 (18%) + TPL1\_M007 (16%) + TPL1\_M005 (10%)



COMPOSITION 4 TPL1\_C004

TPL1\_S004 (35%) + TPL1\_L013 (65%)




COMPOSITION 5 TPL1\_C005

TPL1\_L013 (45%) + TPL1\_S004 (45%) + TPL1\_M001 (5%) + TPL1\_L006 (5%)


BOTTEGANOVE

## PLUMAGE STANDARD COLOR COMPOSITION PROPOSED




COMPOSITION 6 TPL1\_C006

TPL1\_S010 (70%) + TPL1\_M005 (10%) + TPL1\_D005 (10%) + TPL1\_L013A (10%)




COMPOSITION 7 TPL1\_C007

TPL1\_S016 (25%) + TPL1\_S012 (25%) + TPL1\_S023 (25%) + TPL1\_S017 (25%)



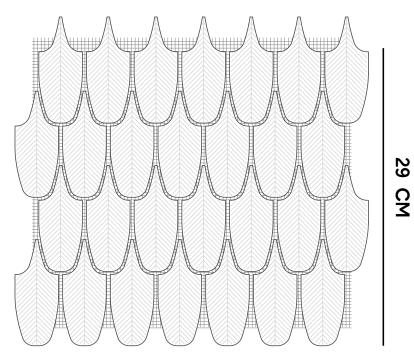
COMPOSITION 8 TPL1\_C008

TPL1\_S012 (89%) + TPL1\_M010A (3%) + TPL1\_M005 (5%) + TPL1\_L006 (3%)



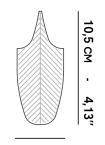
COMPOSITION 9 TPL1\_C009

TPL1\_S020A (25%) + TPL1\_S021A (25%) + TPL1\_S020 (22%) + TPL1\_D001 (10%) + TPL1\_S011 (10%) + TPL1\_L012 (4%) + TPL1\_L004 (4%)



31,3 CM

Plumage collection is supplied back mesh mounted



4,5 CM - 1,77"

## STANDARD CLAY BODY AVAILABLE FOR PLUMAGE COLLECTION

#### White Clay (earthenware) > product code TPL1\_XXX

It is the main clay body used as a standard for this collection. For clay properties refer to table pages 4-5. When the code begin with a "*T*" it means that either the pictures on this color chart and prices on the price list refer to a product



#### Porcelain > product code PPL1\_XXX

made using this clay body.

It is a clay body with similar features as for the Stoneware "M", nevertheless its particular composition enable to obtain different colors and different surface aspect. For clay properties refer to table page xxxx. It is more expensive than the other clay body due the precious raw materials used (i.e. caolin) and different production processes.

When the code begin with a "*P*" it means that either the pictures on this color chart and prices on the price list refer to a product made using this clay body.

#### AVAILABLE CLAY BODY ON REQUEST:

M Stoneware "M"

#### COLOR VARIATIONS ON DIFFERENT CLAY BODY:

The same color on different clay bodies, could have from slight to substantial different appearance. It could also happen that some colors cannot be obtained on a specific clay body. For more information contact our technical office.



#### Precious finishing:

it is a finishing where metal or luster salt has been used to obtain a particular effect. Due to the nature of these components a special care may be required during installation and maintainance. For more information contact our technical office.



#### Hand painted

it is a finishing hand painted with a brush. This could be done either to obtain different color shade within the same piece and create balanced variations, or to apply precious finishes where every single stroke must not be wasted. 1. PLUMAGE




#### DISCOVER THE DESIGNER: CRISTINA CELESTINO

Cristina Celestino was born in Pordenone and lives in Milan, where she founded her own studio in 2013 and the Attico Design brand. After graduating in architecture, Cristina worked in interiors and design. Today, she works on exclusive projects for private and business clients. Her approach to design combines an innate sense of observation — educated, curious and playful — with her great capacity for scientific and design research to create unexpected spaces, objects and experiences. Cristina oversaw the creative direction of Botteganove in 2016.

Cristina Celestino è nata a Pordenone e vive a Milano, dove ha fondato il suo studio nel 2013 e il brand Attico Design. Laureata in architettura, dedica la sua attenzione all'architettura d'interni e al design e oggi disegna progetti esclusivi per una clientela privata e per aziende. Il suo approccio al progetto unisce un'innata libertà di osservazione – colta, curiosa e ludica – a una grande capacità d'indagine scientifica e progettuale per creare spazi, oggetti ed esperienze inattese. Cristina Celestino ha seguito la direzione creativa di Botteganove nel 2016.





# BOTTEGANOVE

Info@botteganove.it • www.botteganove.it • Via molini, 88 36055 nove (vi) italy • T. +39 (0) 424 590 110